RIKEN RI BEAM FACTORY PROJECT: PROGRESS REPORT

Y. Yano, Cyclotron Centre, RIKEN, Wako-shi, Saitama, 351-0198, Japan

Abstract

The progress of the RIKEN RI Beam Factory project is briefly described.

1!!OVERVIEW OF THE PRGRESS OF THE RIKEN RIBF PROJECT

The world-top-class radioactive-isotope-beam (RIB) facility, which is called "RI beam factory (RIBF)", is under construction at RIKEN (Fig. 1.) This facility is based on the so-called "in-flight RI beam separation" scheme. In the first phase of the RIBF project, a new high-power heavy-ion accelerator system will be commissioned late in 2006. This system is a cascade of three ring cyclotrons with K=570 MeV (fixed frequency, fRC), 980 MeV (Intermediate stage, IRC) and 2500 MeV (superconducting, SRC), respectively (Fig. 2.) It will boost energies of the output beams from the existing K540-MeV ring cyclotron up to 440 MeV/nucleon for

light ions and 350 MeV/nucleon for very heavy ions (Fig. 3.) These energetic heavy-ion beams are converted into intense RI beams via the projectile fragmentation or inflight fission of uranium ions by the superconducting isotope separator, BigRIPS. The combination of the SRC and BigRIPS will expand our nuclear world into presently unreachable region (Fig. 4.) The construction of the RIBF building will be finished in May 2005. Major experimental installations to be constructed in the second phase of the project are under priority discussion, and in connection with this, we will hold the international peer committee meeting in November Experimental installations under discussion are: a zerodegree forward spectrometer, a large solid-angle spectrometer, a gamma-ray detector array, a very slow RIB facility, a slow polarized RIB facility, an RI-beam highresolution spectrograph, an electron scattering device and an RI storage ring. Construction of the second phase is expected to start in 2006 (Fig. 5.)

RI Beam Factory (RIBF): Upgrading project of RIKEN Accelerator Research Facility (RARF)

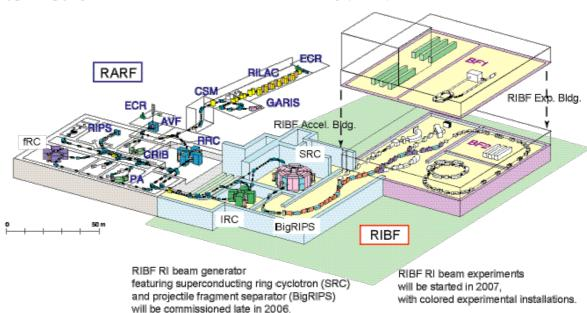


Figure 1: Layout of the RIBF and the present RARF.

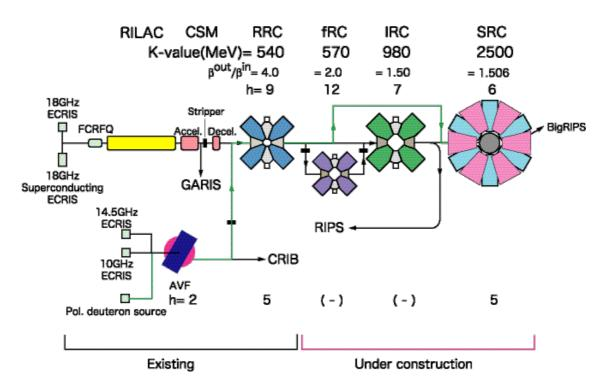


Figure 2. Schematic diagram of the RIBF heavy-ion accelerator system.

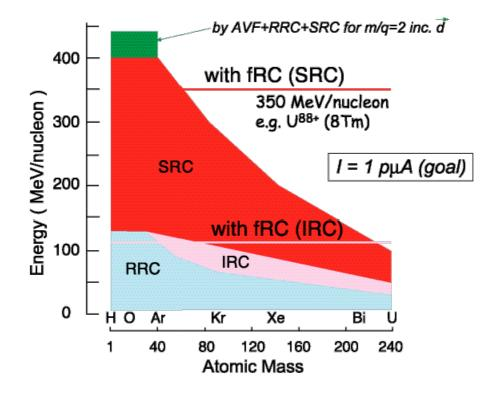


Figure 3. RIBF accelerator performance.

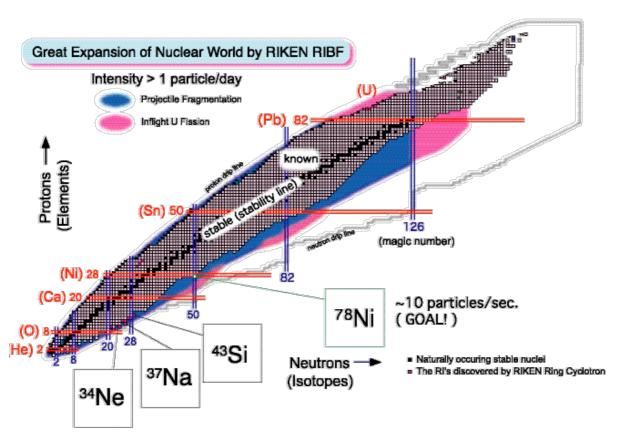


Figure 4. Expansion of the nuclear chart by RIBF.

RIBF Construction Annual Program FY 1964 1965 1806 1907 1906 1966 2000 2001 2002 2003 2004 2005 2006 2007 2006 2000 2010 RAD Research FI Beam Generalor Bleam Line Bown Line Buildings RIBF Accounter Building RIBF Experimental Installations Brushings RIBF Experiment Building RIBF Experiment Building Storage Risps Storage Risps

Figure 5. RIBF construction annual program. Experimental installations are under priority discussion. The total cost for them is estimated to be about 5 billion Japanese yen.