

# The applications of FA-M3 PLC used in SSRF

**ZHOU Dayong** 

2009-2-13



# Introduction

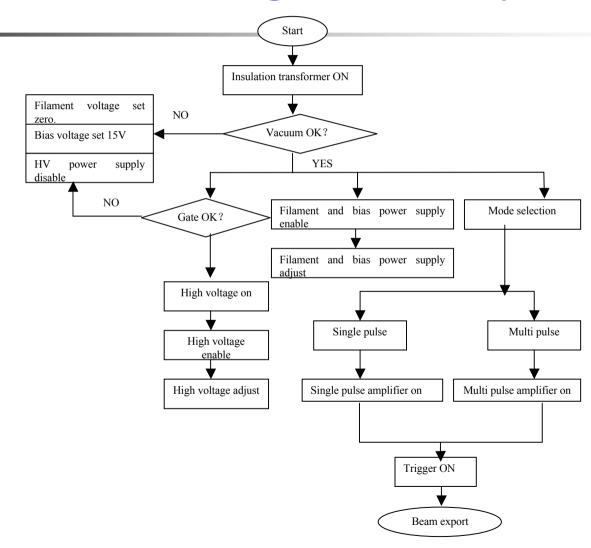
- There are a large amount of PLCs used as device controllers in SSRF.
- In the SSRF, the YOKOGAWA FA-M3 PLCs are used in the most device control systems. It was used in the linac electric gun control system, the booster and storage ring power supply interlock system and the SSRF"s MPS (Machine Protection system).



# 1 The linac eclectic gun control

System demands: set the electric gun working mode; monitor and control the filament voltage and current, the bias voltage and current; monitor its power; the system interlock control.

# The linac eclectic gun control procedure



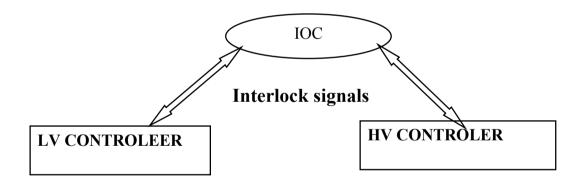


The Linac E-gun control procedure are all realized by the ladder programs running in the two FA-M3 PLCs, except the interlock between the HV controller and the LV controller.




### Interlock control


#### **Interlock transaction**




The control panel and the device controller









The electric gun control system is stable and easy to maintain and it only stops in the SSRF machine study or the other systems want the electric gun not working.

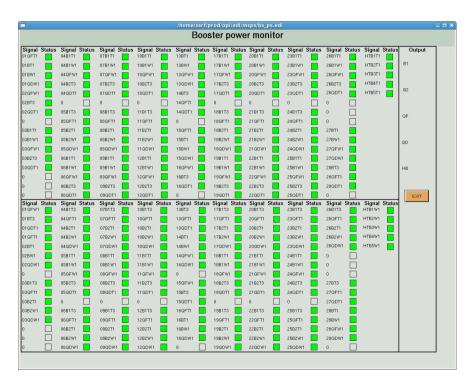


# 2 The booster and storage ring power supply interlock


- The storage ring power supply interlock also use FA-M3 PLC.
- The power supply interlock system only need to obtain the interlock signal from the power supply around the booster and the storage ring and give a interlock output.



The control panel.



				/hom	ie/ssrf/pro	d/opi/edl/s	r-magneti	PS/sr_ps.ed	II.				
		SR Magnet Power Supply Input											EXIT
Signal	Status	Signal	Status	Signal	Status	Signal	Status	Signal	Status	Signal	Status	Signal	Statu
01S01T1		04S01T1		07S01T1		10S01T1		13S01T1		16S01T1		19S01T1	
01S03T1		04S03T1		07S03T1		10S03T1		13S03T1		16S03T1		19S03T1	
01S05T1		04S05T1		07S05T1		10S05T1		13S05T1		16S05T1		19S05T1	
01S07T1		04S07T1		07S07T1		10S07T1		13S07T1		16S07T1		19S07T1	
01B02T1		04B02T1		07B02T1		10B02T1		13B02T1		16B02T1		19B02T1	
02S01T1		05S01T1		08S01T1		11S01T1		14S01T1		17S01T1		20S01T1	
02S03T1		05S03T1		08S03T1		11S03T1		14S03T1		17S03T1		20S03T1	
02S05T1		05S05T1		08S05T1		11S05T1		14S05T1		17S05T1		20S05T1	
02S07T1		05S07T1		08S07T1		11S07T1		14S07T1		17S07T1		20S07T1	
02B02T1		05B02T1		08B02T1		11B02T1		14B02T1		17B02T1		20B02T1	
03S01T1		06S01T1		09S01T1		12S01T1		15S01T1		18S01T1			
03S03T3		06S03T3		09S03T3		12S03T3		15S03T3		18S03T3			
03S05T1		06S05T1		09S05T1		12S05T1		15S05T1		18S05T1			
03S07T1		06S07T1		09S07T1		12S07T1		15S07T1		18S07T1			
03B02T1		06B02T1		09B02T1		12B02T1		15B02T1		18B02T1			
Signal	Status	Signal	Status	Signal	Status	Signal	Status	Signal	Status	Signal	Status	Signal	Stat
01S02T1		04S02T1		07S02T1		10S02T1		13S02T1		16S02T1		19S02T1	
01S04T1		04S04T1		07S04T1		10S04T1		13S04T1	\ <u>_</u>	16S04T1		19S04T1	
01S06T1		04S06T1		07S06T1		10S06T1		13S06T1		16S06T1		19S06T1	
01B01T1		04B01T1		07B01T1		10B01T1	1	13B01T1		16B01T1		19B01T1	
01P1W1		04P1W1		07P1W1		10P1W1		13P1W1		16P1W1		19P1W1	
02S02T1		05S02T1		08S02T1		11S02T1		14S02T1		17S02T1		20S02T1	
02S04T1		05S04T1		08S04T1		11S04T1		14S04T1		17S04T1		20S04T1	
02S06T1		05S06T1		08S06T1		11S06T1		14S06T1		17S06T1		20S06T1	
02B01T1		05B01T1		08B01T1		11B01T1		14B01T1		17B01T1		20B01T1	
02P1W1		05P1W1		08P1W1		11P1W1		14P1W1		17P1W1		20P1W1	
03S02T1		06S02T1		09S02T1		12S02T1		15S02T1		18S02T1			
03S04T1		06S04T1		09S04T1		12S04T1		15S04T1		18S04T1			
03S06T1		06S06T1		09S06T1		12S06T1		15S06T1		18S06T1			
03B01T1		06B01T1		09B01T1		12B01T1		15B01T1		18B01T1			
03P1W1		06P1W1		09P1W1		12P1W1		15P1W1		18P1W1			



# Thanks!